# 

# SCM5B38

Strain Gage Input Modules, Narrow Bandwidth

# Description

Each SCM5B38 Strain Gage input module provides a single channel of strain gage input which is filtered, isolated, amplified, and converted to a high-level analog voltage output (Figure 1). This voltage output is logic switch controlled, which allows these modules to share a common analog bus without the requirement of external multiplexers.

The SCM5B modules are designed with a completely isolated computer side circuit which can be floated to  $\pm$ 50V from Power Common, pin 16. This complete isolation means that no connection is required between I/O Common and Power Common for proper operation of the output switch. If desired, the output switch can be turned on continuously by simply connecting pin 22, the Read-Enable pin, to I/O Common, pin 19.

The SCM5B38 can interface to full-bridge or half-bridge transducers with a nominal resistance of  $100\Omega$  to  $10k\Omega$ . A matched pair of bridge-completion resistors (to ±1mV at +10V excitation) allows use of low cost half-bridge or quarter-bridge transducers (Figures 2, 3, 4).

Strain gage excitation is provided from the module by a very stable 10V or 3.333V source. The excitation supply is fully isolated, allowing the amplifier inputs to operate over the full range of the excitation voltage. This feature offers significant flexibility in real world applications. Full scale sensitivities of 2mV/V, 3mV/V or 10mV/V are offered as standard. With 10V excitation, this results in  $\pm 20mV$ ,  $\pm 30mV$  or  $\pm 100mV$  full scale input range producing  $\pm 5V$  full scale output.

After initial field side filtering the input signal is chopped by a proprietary chopper circuit. Isolation is provided by transformer coupling, again using a proprietary technique to suppress transmission of common mode spikes or surges. The module is powered from +5VDC,  $\pm$ 5%.

#### **Features**

- Interfaces to  $100\Omega$  Thru  $10k\Omega$ , Full-Bridge, Half-Bridge, or Quarter-Bridge Strain Gages
- High-Level Voltage Output
- 1500Vrms Transformer Isolation
- ANSI/IEEE C37.90.1 Transient Protection
- Input Protected to 240VAC Continuous
- Fully Isolated Excitation Supply
- 160dB CMR
- 95dB NMR at 60Hz, 90dB at 50Hz
- 4Hz Signal Bandwidth
- ±0.03% Accuracy
- ±0.01% Linearity
- $\pm 1\mu V/^{\circ}C$  Drift
- CSA C/US Certified
- CE and ATEX Compliant
- Mix and Match SCM5B Types on Backpanel

Special input circuits on the SCM5B38 module provide protection of the signal inputs and the isolated excitation supply up to 240VAC.

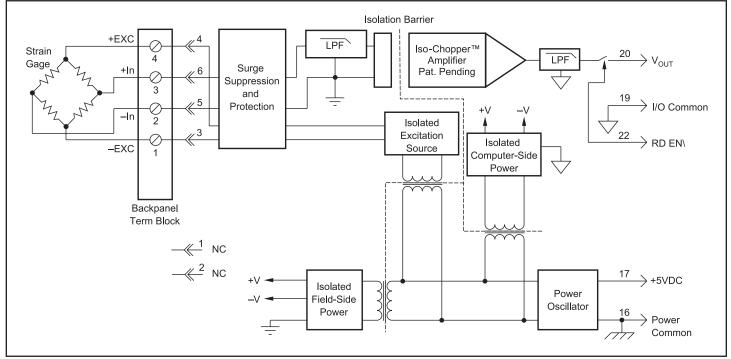


Figure 1: SCM5B38 Block Diagram

SCM5B

# **Specifications** Typical\* at T<sub>4</sub> = +25°C and +5VDC power

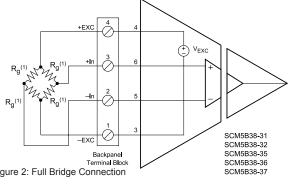
Specifications Typic	al* at T <sub>A</sub> = +25°C and +5VDC po	wer	Ordering	Into	rmat
Module	Full Bridge SCM5B38-31,-32,-35,-36,-37	Half Bridge SCM5B38-33,-34		Type Bridge	
Input Range Input Bias Current Input Resistance	±10mV to ±100mV ±0.5nA	±10mV to ±100mV ±0.5nA	Model SCM5B38-31 SCM5B38-32	Input Full Full	Input –10mV –30mV
Normal Power Off Overload	50ΜΩ 40kΩ 40kΩ	50ΜΩ 40kΩ 40kΩ	SCM5B38-33 SCM5B38-34	Half Half	–10mV –30mV
Signal Input Protection Continuous Transient	240Vrms max ANSI/IEEE C37.90.1	240Vrms max ANSI/IEEE C37.90.1	SCM5B38-35 SCM5B38-36 SCM5B38-37	Full Full Full	–20mV – 33.3mV –100mV
Excitation Output (-32, -34, -35, -37) Load Resistance Excitation Output (-31, -33, -36) Load Resistance	+10V ±3mV 300Ω to 10kΩ +3.333V ±2mV 100Ω to 10kΩ	+10V ±3mV 300Ω to 10kΩ +3.333V ±2mV 100Ω to 10kΩ	<sup>†</sup> Output Ranges Av		
Excitation Load Regulation	±5ppm/mA	±5ppm/mA	Output Range	Part N	o. Suffix
Excitation Stability Half Bridge Voltage Level (-34) Half Bridge Voltage Level (-33) Isolated Excitation Protection	±15ppm/°C NA NA	±15ppm/°C +5V ±1mV +1.667V ±1mV	15V to +5V 210V to +10V		ONE D
Continuous Transient	240Vrms max ANSI/IEEE C37.90.1	240Vrms max ANSI/IEEE C37.90.1			
CMV, Input to Output Continuous Transient CMR (50 or 60Hz) NMR	1500Vrms max ANSI/IEEE C37.90.1 160dB 95dB at 60Hz, 90dB at 50Hz	1500Vrms max ANSI/IEEE C37.90.1 160dB 95dB at 60Hz, 90dB at 50Hz		+EXC	4
Accuracy <sup>(2)</sup> Linearity	±0.03% Span ±0.01% Span	±0.03% Span ±0.01% Span	Rg <sup>(1)</sup> N Rg	(1) +lr	
Stability Input Offset Output Offset Gain	±1µV/°C ±20µV/°C ±25ppm of Reading/°C	±1µV/°C ±20µV/°C ±25ppm of Reading/°C	Rg <sup>(1)</sup>		
Noise Input, 0.1 to 10Hz Output, 100kHz	0.2µVrms 200µVrms	1µVrms 200µVrms	Figure 2: Full Br	Te	Backpanel erminal Block
Bandwidth, –3dB Response Time, 90% Span	4Hz 0.2s	4Hz 0.2s		luge ee.	
Output Range Output Resistance Output Protection Output Selection Time (to ±1mV of Vour).	See Ordering Information $50\Omega$ Continuous Short to Ground 6 $\mu s$ at $C_{\rm load}$ = 0 to 2000 pF	$\begin{array}{l} \text{See Ordering Information} \\ 50\Omega \\ \text{Continuous Short to Ground} \\ \text{6}\mu\text{s at } \text{C}_{\text{load}} = 0 \text{ to } 2000 \text{pF} \end{array}$	Rg <sup>(1)</sup>	+E>	
Output Current Limit	±8mA	±8mA	$\checkmark$		TOT
Output Enable Control Max Logic "0" Min Logic "1" Max Logic "1" Input Current "0,1"	+0.8V +2.4V +36V 0.5μA	+0.8V +2.4V +36V 0.5µA	R <sub>g</sub> <sup>(1)</sup>	NC -	1
Power Supply Voltage Power Supply Current Power Supply Sensitivity	+5VDC ±5% 170mA Full Exc. Load, 70mA No Exc. Load ±2μV/% RTI <sup>(3)</sup>	+5VDC ±5% 170mA Full Exc. Load, 70mA No Exc. Load ±2μV/% RTI <sup>(3)</sup>	Figure 3: Half B		Backpanel Terminal Block
Mechanical Dimensions (h)(w)(d)	2.28" x 2.26" x 0.60" (58mm x 57mm x 15mm)	2.28" x 2.26" x 0.60" (58mm x 57mm x 15mm)		+EX	
Environmental Operating Temperature Range Storage Temperature Range Relative Humidity Emissions EN61000-6-4 Radiated, Conducted Immunity EN61000-6-2 RF ESD, EFT	-40°C to +85°C -40°C to +85°C 0 to 95% Noncondensing ISM, Group 1 Class A ISM, Group 1 Performance A ±0.5% Span Error	-40°C to +85°C -40°C to +85°C 0 to 95% Noncondensing ISM, Group 1 Class A ISM, Group 1 Performance A ±0.5% Span Error	Rg <sup>(1)</sup>	+ NC -	
NOTES:	Performance B	Performance B	Customer Supplied	т	Backpanel erminal Block

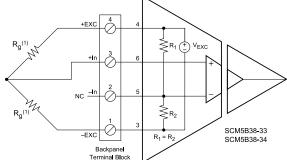
# **Ordering Information**

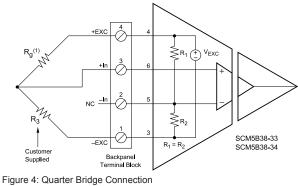
Model	Type Bridge Input	Input Range	Excitation	Sens.	Output Range <sup>†</sup>
SCM5B38-31	Full	-10mV to +10mV	+3.333V	3mV/V	1, 2
SCM5B38-32	Full	-30mV to +30mV	+10.0V	3mV/V	1, 2
SCM5B38-33	Half	-10mV to +10mV	+3.333V	3mV/V	1, 2
SCM5B38-34	Half	-30mV to +30mV	+10.0V	3mV/V	1, 2
SCM5B38-35	Full	-20mV to +20mV	+10.0V	2mV/V	1, 2
SCM5B38-36	Full	- 33.3mV to +33.3mV	+3.333V	10mV/V	1, 2
SCM5B38-37	Full	-100mV to +100mV	+10.0V	10mV/V	1, 2

### t Ranges Available

Output Range	Part No. Suffix	Example
15V to +5V	NONE	SCM5B38-31
210V to +10V	D	SCM5B38-31D







\*Contact factory or your local Dataforth sales office for maximum values.

Strain element.
Includes linearity, hysteresis and repeatability.

(3) RTI = Referenced to input.